ENGINEERING TECHNOLOGY BACHELOR'S DEGREES AWARDED BY SCHOOL

DI JCHOOL	
1. Purdue University Polytechnic Inst.	817
2. Ferris State University	388
3. University of Houston, College of Tech.	363
4. Arizona State University	353
5. Indiana U. Purdue U., Indianapolis	325
6. Rochester Institute of Technology	259
7. Kennesaw State University	196
8. New Jersey Institute of Technology	185
9. Old Dominion University	180
10. University of Toledo	171
11. Oklahoma State University	155
12. Wentworth Institute of Technology	152
13. University of Wisconsin, Stout	141
14. Univ. of North Carolina, Charlotte	132
15. Purdue University Calumet -	
College of Tech.	130
16. Indiana U. Purdue U., Fort Wayne	126
17. University of Cincinnati	125
18. Miami University	118
19. Texas A&M University	115
20. Pennsylvania State University	112
21. University of Akron	110
22. University of Maine	103
23. SUNY Polytechnic Institute	97
24. Michigan Technological University	92
25. University of Louisiana, Lafayette	86
26. Montana State University	85
27. University of Hartford	77
27. University of Southern Mississippi	77
29. Alfred State	75
30. Brigham Young University	69
31. Penn State Erie	68
32. University of Dayton	67
32. Middle Tennessee State University	67
32. Oregon Institute of Technology	67
35. Northern Illinois University	65
36. New Mexico State University	62
37. California State Poly. U., Pomona	54
38. South Dakota State University	53
38. Tennessee Technological University	53
40. Buffalo State	51
40. Western Michigan University	51
42. Minnesota State University, Mankato	47
43. Temple University	45
44. DeVry University, Phoenix	42
44. University of North Texas	42
46. DeVry University, Chicago	40
46. Wayne State University	40
48. Trine University	37
49. Pennsylvania State Univ., Harrisburg	36
50. DeVry College of New York,	
Midtown Manhattan	35
97 schools reported.	

ENGINEERING TECHNOLOGY BACHELOR'S DEGREES BY GENDER

Male 87.2%									Female 12.8%
	2006	2007	2008	2009	2010	2011	2012	2013	2014
Female	10.4%	9.9%	9.5%	9.4%	9.4%	9.5%	9.4%	10.2%	10.6%
Male	89.6%	90.1%	90.5%	90.6%	90.6%	90.5%	90.6%	89.8%	89.4%

ENGINEERING TECHNOLOGY BACHELOR'S DEGREES BY ETHNICITY*

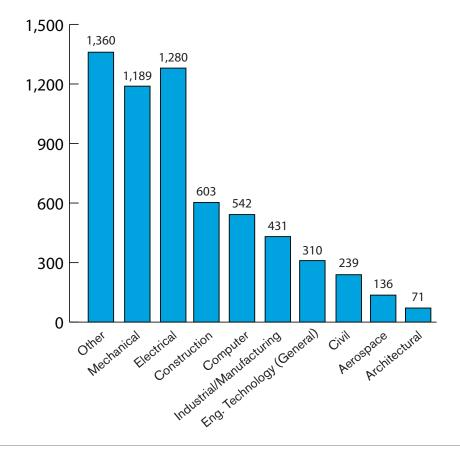
						Hisp 9.29	anic ^{%%}	Asian- Ameri 5.8%	
	V	Vhite 6	8.7%						
								l c or Afr. rican	- Unknown 4.8%
	2006	2007	2008	2009	2010	2011	2012	2013	2014
Black or African American	7.9%	7.7%	8.6%	8.5%	8.5%	9.2%	8.8%	8.8%	8.9%
Hispanic	5.2%	6.9%	7.5%	6.7%	7.1%	7.6%	6.5%	7.8%	7.1%
Other	9.9%	7.5%	5.8%	9.2%	1.0%	1.7%	1.5%	1.9%	1.7%
Asian American	5.2%	6.6%	6.0%	5.1%	5.1%	5.3%	5.0%	4.9%	5.1%
White	71.8%	71.3%	72.0%	70.5%	73.2%	70.4%	73.8%	72.4%	72.7%
Unknown					5.1%	5.8%	4.5%	4.3%	4.5%

*American Indians (0.8%), Hawaiian/Pacific Islanders (0.3%) and Two or More (1.8%) are combined under Other.

ENGINEERING TECHNOLOGY BACHELOR'S DEGREES BY RESIDENCY

Permanent Resident 95.1%										
									sident A	 Alien
								4.9%		
	2006	2007	2008	2009	2010	2011	2012	2013	2014	
Nonresident Alien	3.5%	3.5%	4.1%	4.0%	5.2%	5.0%	7.4%	10.2%	7.1%	
Permanent Resident	96.5%	96.5%	95.9%	96.0	94.8%	95.0%	92.6%	89.8%	92.9%	

ENGINEERING TECHNOLOGY BACHELOR'S DEGREES BY DISCIPLINE: 6,161

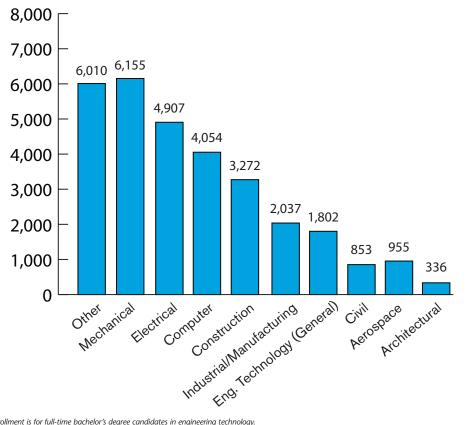


ENGINEERING TECHNOLOGY Degrees Awarded to Women BY SCHOOL

1.	Purdue University Polytechnic Inst.	141
2.	Arizona State University	87
3.	Indiana U. Purdue U., Indianapolis	74
4.	University of Houston, College of Tech.	67
5.	Kennesaw State University	35
6.	Ferris State University	28
7.	Rochester Institute of Technology	23
8.	Purdue University, Calumet -	
Co	llege of Tech.	21
9.	New Jersey Institute of Technology	18
10	. University of Wisconsin, Stout	17
11	. University of Hartford	16
11	. Old Dominion University	16
13	. University of Dayton	13
13	. University of Toledo	13
15	. University of Southern Mississippi	11
15	. Texas A&M University	11
17	. Brigham Young University	8
17	. University of North Carolina, Charlotte	8
17	. Oklahoma State University	8
17	. Pennsylvania State University	8
17	. Wentworth Institute of Technology	8
07	schools reported	

97 schools reported.

FULL-TIME ENGINEERING TECHNOLOGY ENROLLMENT BY DISCIPLINE: 30,381*



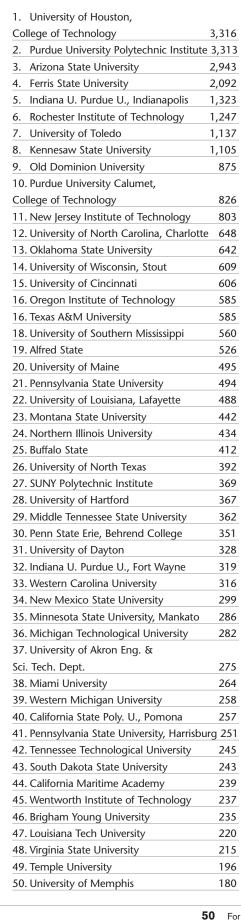
*Enrollment is for full-time bachelor's degree candidates in engineering technology.

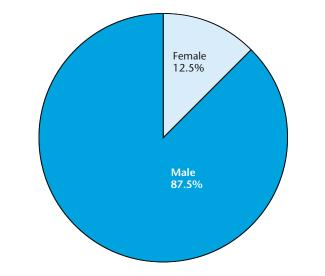
ENGINEERING TECHNOLOGY ENROLLMENT, FALL 2015

ENDER

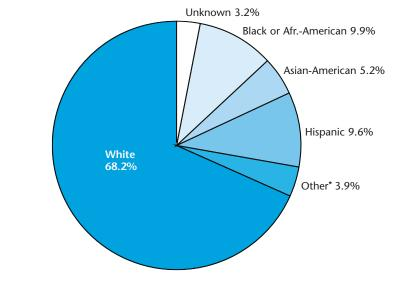
ENGINEERING TECHNOLOGY ENROLLMENT BY SCHOOL*

ENGINEERING TECHNOLOGY ENROLLMENT BY	G
--------------------------------------	---









*Other includes Hawaiian/Pacific Islander (0.2%), American Indian (0.8%) and Two or More (2.9%)

