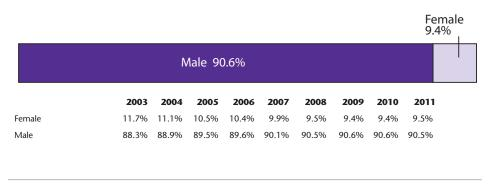
ENGINEERING TECHNOLOGY BACHELOR'S DEGREES AWARDED BY SCHOOL

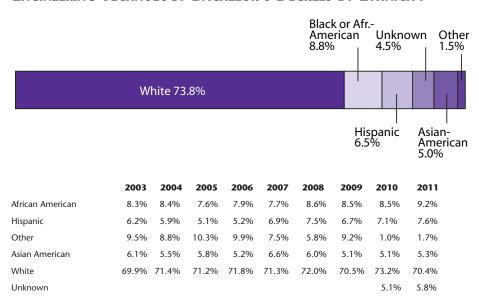
BA 2CHOOF	
1. Purdue University	659
2. Ferris State University	407
3. Indiana U. Purdue U., Indianapolis	264
4. Southern Polytechnic State University	252
5. Rochester Institute of Technology	232
6. University of Toledo	183
7. Old Dominion University	180
8. Wentworth Institute of Technology	179
9. University of North Carolina, Charlotte	162
10. University of Cincinnati	146
11. New Jersey Inst. of Technology	144
12. Oklahoma State University	139
13. University of Houston	134
14. University of Maine	125
15. Purdue University, Calumet	123
16. Michigan Technological University	117
17. Indiana U. Purdue U., Fort Wayne	116
18. Pennsylvania State University, Erie	105
19. South Dakota State University	100
20. Texas A&M University	98
21. California State Poly. U., Pomona	88
22. Oregon Institute of Technology	79
23. University of Hartford	78
23. University of Louisiana, Lafayette	78
23. Montana State University	78
26. Northern Illinois University	76
27. Alfred State College	70
28. Arizona State U., Coll of Tech. & Innov.	68
28. New Mexico State University	68
•	64
30. Brigham Young University31. Western Carolina University	59
32. University of Dayton	
	58
33. Minnesota State University, Mankato	57
34. Purdue University, North Central	53
34. Weber State University	53
36. Western Michigan University	52
37. Metropolitan State University of Denver	49
38. Miami University	45
39. Lawrence Technological University	44
40. University of North Texas	43
41. DeVry University, Columbus	42
42. Cleveland State University	39
43. DeVry University, Fremont	37
43. DeVry University, Phoenix	37
45. Pennsylvania State Univ., Harrisburg	36
46. Central Michigan University	35
46. Texas Tech University	35
48. California Maritime Academy	33
48. Louisiana Tech University	33
50. McNeese State University	32

99 schools reported.

ENGINEERING TECHNOLOGY BACHELOR'S DEGREES BY GENDER



ENGINEERING TECHNOLOGY BACHELOR'S DEGREES BY ETHNICITY

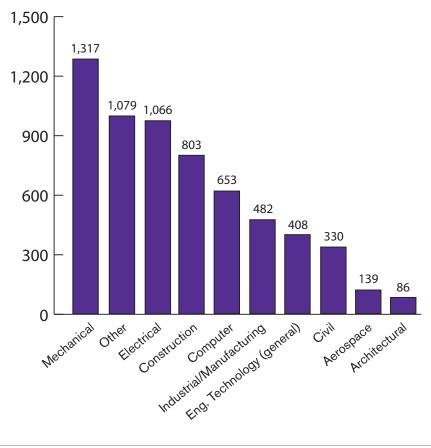


American Indians (0.6%), Hawaiian/Pacific Islanders (0.1%) and Two or More (1.0%) are combined under Other.

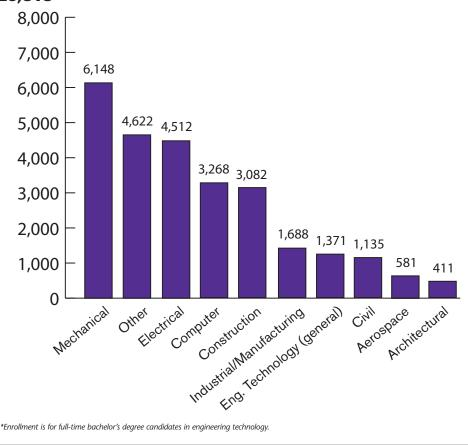
Engineering Technology Bachelor's Degrees by Residency



ENGINEERING TECHNOLOGY BACHELOR'S DEGREES BY DISCIPLINE: 6,363



FULL-TIME ENGINEERING TECHNOLOGY ENROLLMENT BY DISCIPLINE: 26,818*



^{*}Enrollment is for full-time bachelor's degree candidates in engineering technology.

ENGINEERING TECHNOLOGY DEGREES AWARDED TO WOMEN BY SCHOOL

1. Purdue University	74
2. Indiana U. Purdue U., Indianapolis	56
3. Central Michigan University	35
4. Ferris State University	30
5. University of Houston	29
6. Southern Polytechnic State University	23
7. Rochester Institute of Technology	21
8. Wentworth Institute of Technology	19
9. University of Cincinnati	17
10. Old Dominion University	16
10. Purdue University, Calumet	16
12. University of Hartford	15
13. New Jersey Inst. of Technology	12
14. Texas A&M University	8
14. New Mexico State University	8
14. Weber State University	8
17. University of Toledo	7
17. University of Dayton	7
19. University of North Carolina, Charlotte	6
19. Oklahoma State University	6
19. Michigan Technological University	6
19. California State Poly. U., Pomona	6
19. Western Carolina University	6
19. Purdue University, North Central	6
19. California Maritime Academy	6
26. Pennsylvania State University, Erie	5
26. Oregon Institute of Technology	5
26. Southern University and A&M College	5
26. Colorado Technical University	5
30.Indiana U. Purdue U., Fort Wayne	4
30. Northern Illinois University	4
30. Alfred State College	4
30. Temple University	4
30. Virginia State University	4
30. DeVry University, Decatur	4
30. Prairie View A&M University	4
50.20 schools tied with 3	3

99 schools reported.

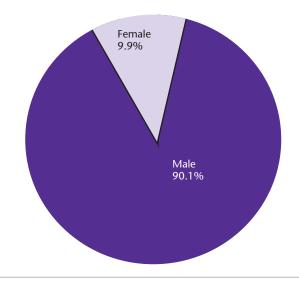
ENGINEERING TECHNOLOGY ENROLLMENT BY SCHOOL*

1. Purdue University	2,745
2. Ferris State University	1,849
3. Indiana U. Purdue U., Indianapolis	1,427
4. Rochester Institute of Technology	1,258
5. University of Houston	1,142
6. Southern Polytechnic State University	1,098
7. University of Toledo	1,002
8. Old Dominion University	875
9. Purdue University, Calumet	813
10. Metropolitan State University of Denver	748
11. Oklahoma State University	747
12. Wentworth Institute of Technology	720
13. University of North Carolina, Charlotte	698
14. University of Cincinnati	697
15. California State Poly. U., Pomona	677
16. New Jersey Inst. of Technology	674
17. Oregon Institute of Technology	652
18. Indiana U. Purdue U., Fort Wayne	606
19. Arizona State U., Coll of Tech. & Innov.	590
20. Weber State University	573
21. New Mexico State University	503
21. Purdue University, North Central	503
23. Alfred State College	483
24. University of Maine	465
25. Texas A&M University	449
26. Middle Tennessee State University	400
26. Montana State University	400
28. University of Hartford	393
29. University of Louisiana, Lafayette	372
30. Pennsylvania State University, Erie	344
31. Northern Illinois University	342
32. Buffalo State College	295
33. University of North Texas	292
34. Minnesota State University, Mankato	288
35. Miami University	287
35. Western Michigan University	287
37. University of Dayton	285
38. Michigan Technological University	283
39. South Dakota State University	270
40. Pennsylvania State Univ., Harrisburg	251
41. Western Carolina University	242
42. DeVry University, Chicago	236
43. California Maritime Academy	227
44. DeVry University, Fremont	221
45. Virginia State University	219
46. Brigham Young University	215
47. DeVry University, Pomona	209
48. DeVry University, Phoenix	203
49. Wayne State University	199
50. Louisiana Tech University	198
99 total schools reported	

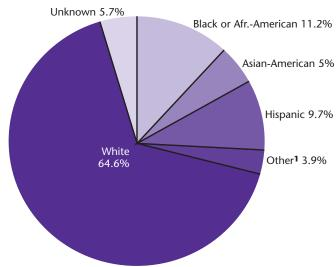
99 total schools reported.

*Enrollment is for full-time and part-time bachelor's degree candidates in engineering technology.

ENGINEERING TECHNOLOGY ENROLLMENT BY GENDER



ENGINEERING TECHNOLOGY ENROLLMENT BY ETHNICITY*



*Calculations for enrollment by ethnicity do not include foreign nationals.

1 Other includes Hawaiian/Pacific Islander (0.2%), American Indian (0.7%) and Two or More (3%)

ENGINEERING TECHNOLOGY ENROLLMENT BY RESIDENCY

