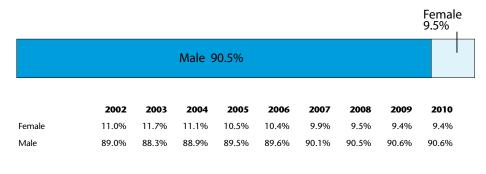
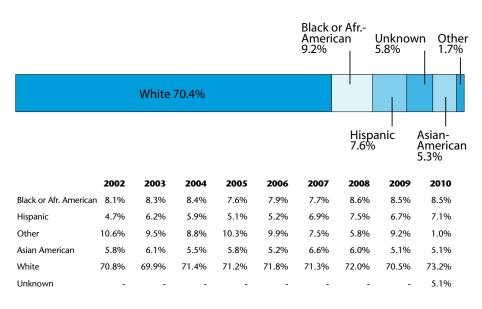
ENGINEERING TECHNOLOGY BACHELOR'S DEGREES AWARDED BY SCHOOL

BY SCHOOL	
1. Ferris State University	370
2. Indiana U. Purdue U., Indianapolis	283
2. Southern Polytechnic State University	283
4. University of North Carolina, Charlotte	203
5. Rochester Institute of Technology	196
6. Purdue University	192
7. University of Cincinnati	170
8. Old Dominion University	164
9. Oklahoma State University	160
10. University of Toledo	156
11. Wentworth Institute of Technology	143
12. New Jersey Institute of Technology	142
13. University of Houston	138
14. Purdue University, Calumet	126
15. California State Poly. U., Pomona	110
16. Michigan Technological University	109
17. Oregon Institute of Technology	106
18. Pennsylvania State University, Erie,	104
19. University of Maine	99
20. Texas A&M University	98
21. Georgia Southern University	97
22. University of North Texas	94
23. Indiana U. Purdue U., Fort Wayne	93
24. South Dakota State University	88
24. University of Hartford	88
26. Montana State University	74
27. Alfred State College	66
27. Arizona State U., Coll of Tech. & Innov.	66
29. University of Dayton	62
30. Western Carolina University	59
31. Wayne State University	57
32. Lawrence Technological University	56
33. New Mexico State University	54
34. Weber State University	53
35. Miami University	52
36. Northern Illinois University	51
36. Purdue University, North Central	51
38. Metropolitan State College of Denver	50
39. Texas Tech University	48
40. DeVry University, Columbus	47
40. Western Michigan University	47
42. Louisiana Tech University	45
43. Minnesota State University, Mankato	44
44. Bradley University	41
44. DeVry University, Fremont	41
46. DeVry University, Phoenix	39
47. DeVry University, Decatur	37
48. Pennsylvania State Univ., Harrisburg	36
49. Brigham Young University	35
49. DeVry University, Chicago	35
49. DeVry University, Tinley Park	35

ENGINEERING TECHNOLOGY BACHELOR'S DEGREES BY GENDER

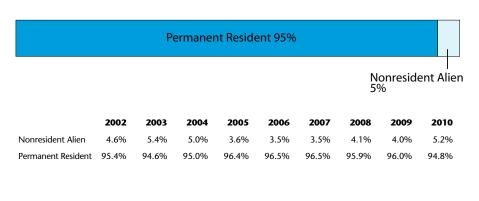


ENGINEERING TECHNOLOGY BACHELOR'S DEGREES BY ETHNICITY



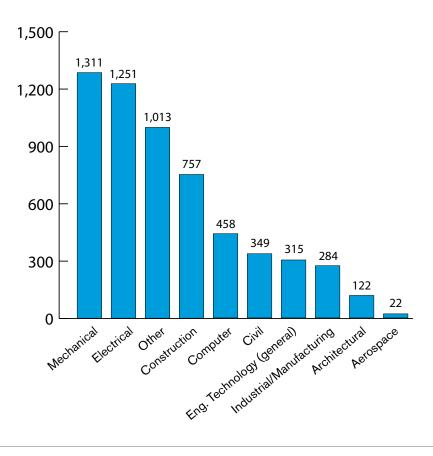
American Indians (0.6%), Hawaiian/Pacific Islanders (0.1%) and Two or More (1.0%) are combined under Other.

ENGINEERING TECHNOLOGY BACHELOR'S DEGREES BY RESIDENCY

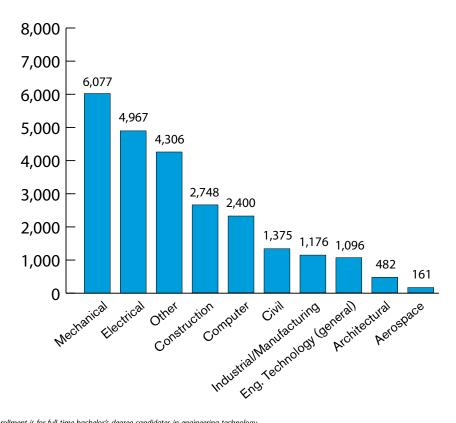


96 schools reported.

ENGINEERING TECHNOLOGY BACHELOR'S DEGREES BY DISCIPLINE: 5,882



FULL-TIME ENGINEERING TECHNOLOGY ENROLLMENT BY DISCIPLINE: 24,788*



ENGINEERING TECHNOLOGY DEGREES AWARDED TO WOMEN BY SCHOOL

1. Indiana U. Purdue U., Indianapolis	54
2. Southern Polytechnic State University	38
3. University of Hartford	23
4. Purdue University, Calumet	19
5. Rochester Institute of Technology	17
6. University of Cincinnati	16
6. University of Dayton	16
8. Ferris State University	15
9. New Jersey Institute of Technology	14
9. University of North Carolina, Charlotte	14
11. Oklahoma State University	13
11. Wentworth Institute of Technology	13
13. Old Dominion University	12
14. Texas A&M University	11
14. University of Houston	11
16. California State Poly. U., Pomona	10
16. DeVry University, Decatur	10
18. Georgia Southern University	9
18. Metropolitan State College of Denver	9
18. New Mexico State University	9
18. Purdue University	9
22. DeVry University, Phoenix	8
22. University of Toledo	8
22. University of North Texas	8
22. Weber State University	8
26. Lawrence Technological University	7
26. Montana State University	7
26. Oregon Institute of Technology	7
29. Alfred State College	6
29. Western Carolina University	6
31. Cleveland State University	5
31. Colorado Technical University	5
31. DeVry University, Chicago	5
31. DeVry University, Tinley Park	5
31. Northern Illinois University	5
31.Pennsylvania State University, Erie,	5
31. South Dakota State University	5
31. Southern University and A&M College	5
31. Wayne State University	5
40. DeVry University, Addison	4
40. DeVry University, Columbus	4
40. DeVry University, Pomona	4
40.Indiana U. Purdue U., Fort Wayne	4
40. Miami University	4
40. Prairie View A&M University	4
40. Trine University	4
50.9 schools tied with 3	3
96 schools reported	
AD ALTIOOR LEDOLLED	

96 schools reported.

^{*}Enrollment is for full-time bachelor's degree candidates in engineering technology.

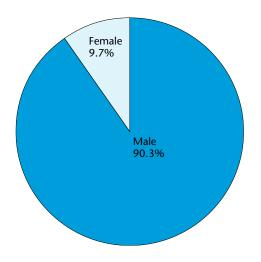
ENGINEERING TECHNOLOGY ENROLLMENT BY SCHOOL*

1. Ferris State University	1,881
2. Indiana U. Purdue U., Indianapolis	1,441
3. Rochester Institute of Technology	1,284
4. Southern Polytechnic State University	1,218
5. Purdue University	1,046
6. Wentworth Institute of Technology	1,002
7. University of Toledo	979
8. University of Houston	973
9. Purdue University, Calumet	762
10. University of North Carolina, Charlotte	747
11. Old Dominion University	716
12. University of Cincinnati	704
13. Oklahoma State University	687
14. Metropolitan State College of Denver	682
15. New Jersey Institute of Technology	670
16. California State Poly. U., Pomona	585
17. Weber State University	573
18. Georgia Southern University	552
19. Arizona State U. Coll. of Tech. & Innov	
20. Oregon Institute of Technology	510
21. Indiana U. Purdue U., Fort Wayne	501
22. University of Maine	492
23. Purdue University, North Central	475
24. Alfred State College	474
25. Pennsylvania State University, Erie	445
26. University of Hartford	423
27. Middle Tennessee State University	400
28. Montana State University	385
29. Texas A&M University	375
30. New Mexico State University	367
31. Michigan Technological University	351
32. South Dakota State University	327
33. Western Michigan University	307
34. Minnesota State University, Mankato	291
35. DeVry University, Chicago	271
36. University of Dayton	265
37. DeVry University, Pomona	264
38. Buffalo State College	259
39. Northern Illinois University	257
40. DeVry University, Fremont	255
41. University of North Texas	252
42. DeVry University, Phoenix	251
42. Pennsylvania State Univ., Harrisburg	251
44. DeVry University, Columbus	249
45. DeVry University, Decatur	248
46. Western Carolina University	242
47. Miami University	224
48. Brigham Young University	210
49. Wayne State University	189
50. University of Massachusetts, Lowell	188
50. Shiversity of massachusetts, Lowell	- 100

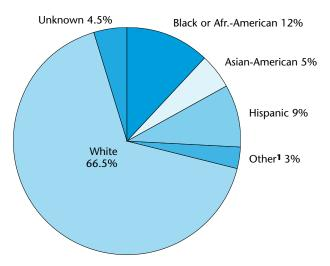
96 total schools reported.

*Enrollment is for full-time and part-time bachelor's degree candidates in engineering technology.

ENGINEERING TECHNOLOGY ENROLLMENT BY GENDER



ENGINEERING TECHNOLOGY ENROLLMENT BY ETHNICITY*



*Calculations for enrollment by ethnicity do not include foreign nationals.

1 Other includes Hawaiian/Pacific Islander (0.2%), American Indian (0.8%) and Two or More (2%)

ENGINEERING TECHNOLOGY ENROLLMENT BY RESIDENCY

